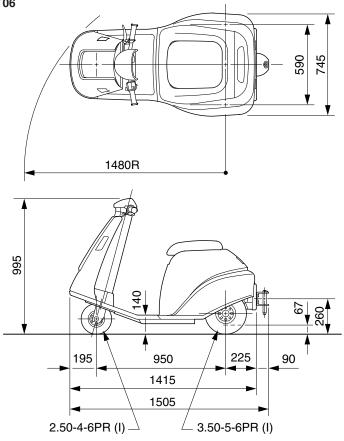
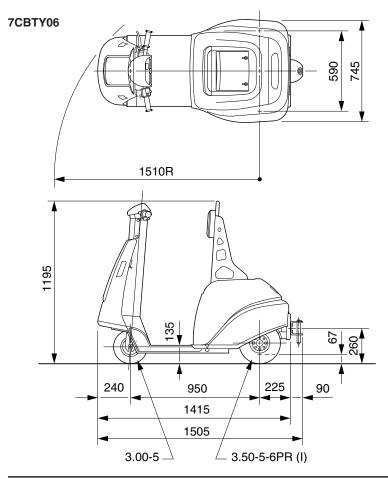
# 7CBT06 7CBTY06

	LE SPECIFICA				
Manufacturer				TOYOTA	TOYOTA
Model				7CBT06	7CBTY06
Power Type				Battery	Battery
Operator Position				Sit-down	Stand-up
Гire Туре		Front/Rear		Pneumatic/Pneumatic	Pneumatic-shaped Cushion Tire/ Pneumatic
Wheels (x = driven)		Front/Rear		1/2x	1/2x
/laximum Drawbar P	ull	3-Minute Ratings	N <kg></kg>	450 <45>	450 <45>
Rated Drawbar Pull Towing Capacity)		60-Minute Ratings	N <kg></kg>	150 <15>	150 <15>
owed Weight		60-Minute Ratings	kg	600	600
royal Caaada		No Load	km/h	8.5	8.5
ravel Speeds		w/ Load	km/h	7.5	7.5
Gradeability *	3-Minute Ratings	No Load	% (tanθ)	17	16
Normall Lawrenth	-	w/ Hitch	mm	1460	1505
verall Length		w/o Hitch	mm	1370	1415
ront Overhang			mm	195	240
ear Overhang			mm	225	225
itch Length			mm	90	90
verall Width			mm	745	745
verall Height			mm	995	1195
urning Radius (Outs	side)		mm	1480	1510
eight of Hitch			mm	260	260
/heelbase			mm	950	950
		Front	mm	_	_
read		Rear	mm	590	590
Inderclearance	Center of Wheelbase		mm	65	65
loor Height			mm	140	135
	w/ Battery		kg	200	220
otal Weight	Without Battery		kg	130	150
leight Distribution	•	Front	kg	60	70
With STD Battery)		Rear	kg	140	150
	Number	Front/Rear		1/2	1/2
ires	Size	Front		2.50-4-6PR (I)	3.00-5
		Rear		3.50-5-6PR (I)	3.50-5-6PR (I)
Brake	Service (Hand)			Mechanical	Mechanical
	Parking (Hand)			Mechanical	Mechanical
attery	Voltage/Capacity (5-Hour Ratings)	STD	V/AH	24/100	24/100
	Weight (STD Capacity	Type)	kg	70	70
lectric Motor	Drive		kW	DC 0.4	DC 0.4
Control Type	Drive			Field Effect Transistor Chopper	Field Effect Transistor Chopper

NOTE: \* Computed values.





#### STANDARD EQUIPMENT

● Operator Presence Sensing System (OPS) ● Key switch ● Headlights ● Turn signal lights ● Brake light ● Battery capacity indicator ● Electric horn ● Back-up buzzer ● Rear drawbar ● Seat (with seat switch) ● Floor mat ● Battery hood damper ● Travel DC control ● Pneumatic tire ● Lever type service brake ● Lever type hand parking brake ● Emergency unplug lever ● Storage box ● Pencil holder

#### **7CBTY06**

Operator Presence Sensing System (OPS) ● Key switch ● Headlights ● Turn signal lights ● Brake light ● Battery capacity indicator ● Electric horn ● Back-up buzzer ● Rear drawbar ● Backrest with urethane cushion ● Floor mat ● Battery hood damper ● Travel DC control ● Front: Pneumatic-shaped cushion tire Rear: Pneumatic tire ● Lever type service brake ● Lever type hand parking brake ● Emergency unplug lever ● Storage box ● Pencil holder

### **OPTIONS AVAILABILITY CHART**

		Model	7CBT6	7CBTY6	
Item	Code				
BATTERY AND CONTROLLER		·		•	
Battery Charger 200V/3P (Off-truck Type)		C30G	•	•	
Battery Charger 100V/3P (Off-truck Type)		C30L	•	•	
Battery 24V (Wet Cell)	*	D00A	•	•	
Spare Battery (Wet Cell) w/ Battery Carrier 1	) ★	D20B	•	•	
Battery Tray	*	D80E	•	•	
Battery Carrier		G09A	•	•	
LIGHT AND INDICATORS					
Rear-view Mirror, Right and Left Sides		J10B	•	•	
Back-up Light		J23A	•	•	
Forward Chime		K22A	•	•	
Hour Meter		L11A	•	•	
BODY					
Automatic Parking Brake		E31B	•	•	
Front Bumper		K28C	•	•	
Name Plate (Chinese)		S31C	•	•	
WHEEL AND TIRE					
Pneumatic-shaped Cushion Tire	F01R	•	•		
White Pneumatic-shaped Cushion Tire	F01S	•	•		
OTHER					
China Certification Spec. 2	)	A10R	•	•	

#### NOTE:

- Must specify D00A.
   Must specify S31C.
- ★ Please see the "Matching Options".
  ☆ Please see the chart below for the item.

#### **MATCHING OPTIONS**

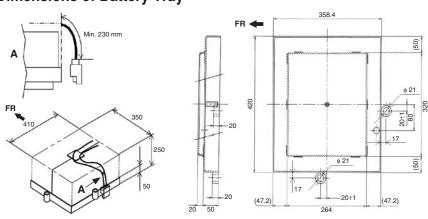
#### (Column figures refer to matching with to the items listed at left)

Item	Code		1	2	3
Battery 24V (Wet Cell)	D00A	1			
Spare Battery (Wet Cell) w/ Battery Carrier		2			
Battery Tray	D80E	3	Χ	Χ	$\leq$

INDEX: X Not available.

NOTE: For other matching please consult us.

## **Dimensions of Battery Tray**



Unit: mm

#### **Dimensions of Battery Compartment**

Model		7CBT06 7CBTY06
Width	mm	410
Length	mm	350
Height	mm	250